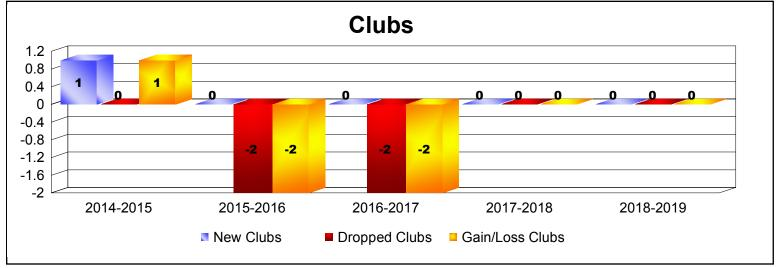
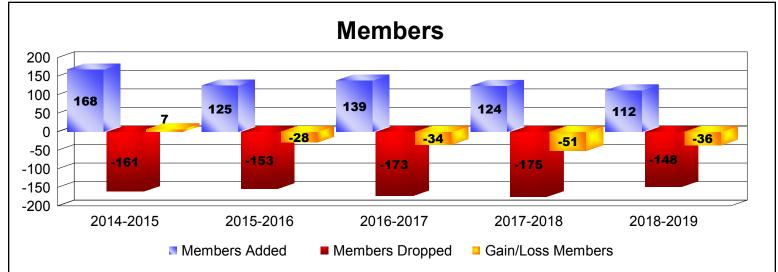
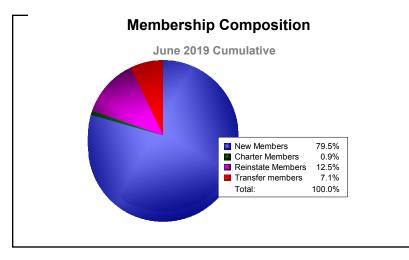
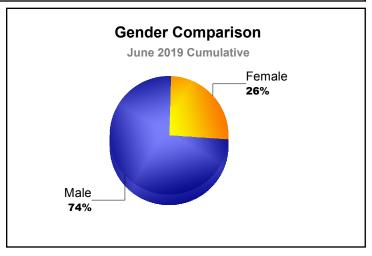
District A 4 ONTARIO As of June 2019 Cumulative

Year	New Clubs	Dropped Clubs	Gain/ Loss Clubs	New Members	Charter Members	Reinstate Members	Transfer Members	Total Member Added	Total Members Dropped	Gain/ Loss Members
2014-2015	1	0	1	132	22	6	8	168	-161	7
2015-2016	0	-2	-2	97	10	9	9	125	-153	-28
2016-2017	0	-2	-2	117	3	7	12	139	-173	-34
2017-2018	0	0	0	110	1	5	8	124	-175	-51
2018-2019	0	0	0	89	1	14	8	112	-148	-36
Average	0	-1	-1	109	7	8	9	134	-162	-28









MBR0065 Page 1 of 2 10/3/2019 3:07:28PM

District A 4 QUEBEC

As of June 2019 Cumulative

Year	New Clubs	Dropped Clubs	Gain/ Loss Clubs	New Members	Charter Members	Reinstate Members	Transfer Members	Total Member Added	Total Members Dropped	Gain/ Loss Members
2014-2015	0	0	0	16	0	1	0	17	-18	-1
2015-2016	0	0	0	13	1	0	0	14	-13	1
2016-2017	0	0	0	8	1	0	0	9	-22	-13
2017-2018	0	-1	-1	22	1	2	0	25	-39	-14
2018-2019	0	0	0	18	0	0	0	18	-12	6
Average	0	0	0	15	1	1	0	17	-21	-4

